

## **CITY OF MYRTLE BEACH**



### HIGHLIGHTS OF THE MANAGERS RECOMMENDED BUDGET

#### **General Fund**

- 3 Mill Ad Valorem tax increase (Credit to owner-occupants may be offset to some extent by the effect of spreading the distribution to more properties in other words, we can increase the credit by 3 mills, but when we spread out the credits, the homeowner rate may increase.)
- No increase in the business license fee
- The General Fund is balanced with a ratio of recurring sources to recurring uses at 101% and unassigned fund balance at 19% of recurring expenditures.

#### **Other Funds**

- Water & Sewer— increase of 3.9% (\$1.89/mo. for residential user of an average of 7,500 gal./mo.)
- \$ .50 / ERU (Equivalent Residential Unit) increase in Storm Water fees (\$6.00 for a residential payer)

## 2018-19 Budget Summary

3

Governmental Operations Enterprise Operations Total Operating Budget	\$	FY2016-17 Actual 170,136,849 <u>42,312,613</u> 212,449,462	\$	FY2017-18 Rev. Budget 174,531,352 <u>38,705,811</u> 213,237,163	\$	FY2018-19 Budget 177,566,087 <u>41,020,628</u> 218,586,715	<u>%Δ</u> 1.7% 6.0% 2.5%
Governmental Capital Projects		11,250,105		6,183,584	-	<u>12,359,126</u>	99.9%
Reconciling Items Enterprise Capital Projects Total Reconciling Items		2,448,441 2,448,441	1/10	4,780,700 4,780,700	_	2,355,700 2,355,700	-50.7% -50.7%
Less: Interfund Transfers		(28,173,391)		(31,652,452)		(33,668,135)	6.4%
Grand Total Appropriations	<u>\$</u>	197,974,617	<u>\$</u>	192,548,995	<u>\$</u>	199,633,406	3.7%

## OPERATING BUDGET HIGHLIGHTS

#### **Major Sources of Revenue Growth:**

Property Tax	\$ 2.1m	5.7%
Business License	1.3m	5.0%
TDF	1.0m	3.5%
Stormwater Fee	.4m	17.8%
Hospitality Fee	.3m	2.0%
Statewide ATAX	<u>.3m</u>	2.9%
	\$ 5.4m	

HORPY COLUMPY SOUTH CARCUNA, Vir. 1027 UNT Montal and Column Court Montal Mont	Mortg.
Legi Aster / Sort / Borging / Sort / So	Morig. 111
VECTIONCY OF THE INTERT OF MODILIZES AND AUTORS MODILIZES MODILIZES MODILIZES AND AUTORS	Morig 111
VECTIONCY OF THE INTERT OF MODILIZES AND AUTORS MODILIZES MODILIZES MODILIZES AND AUTORS	Mortg. 111
PERCE SHOW	44
PROR YEAR TAX ON THE PROPS	
Change Conversed Manage	REV
123 Any Street LESS	
City of Myrtle Beach a STATE SCHOOL CREDIT	
South Capitra 29577	
	-
CITY TOURISM SALES TAX CRED	E
NE REAMENT RUL NO ENTRY AND AND AND AND AND AND AND AND AND AND AND AND AND	-
Proc. 10-12-12-12-12-12-12-12-12-12-12-12-12-12-	-
560 + - = 7360	-
The set of	
5D 05 45900 153100 4 7260 TOTAL TAX DUE NOW	6



### IMPACT OF 3 MILL PROPERTY TAX INCREASE


5

4% Property Value	FY18 - 77.5 mils Taxes Due	FY19 - 80.5 mils Tax Before Credit		Increase Over Prior Year
\$100,000	\$53	\$322	(\$267)	\$2
\$250,000	\$133	\$805	(\$667)	\$5
\$500,000	\$265	\$1,610	(\$1,335)	\$10
6% Property	FY18 - 77.5 mils	FY19 - 80.5 mils	Increase	
Value	Taxes Due	Taxes Due	<b>Over Prior Year</b>	35383
\$100,000	\$465	\$483	\$18	
\$250,000	\$1,163	\$1,208	\$45	
\$500,000	\$2,325	\$2,415	\$90	

**4% Property =** \$ .10 / \$10,000 Value

6% Property = \$ .15 / \$10,000 Value





## **STORM WATER RATE INCREASE**

### Stormwater Management

- Includes:
  - Revenue growth estimate of 17.8% over FY18 budgeted revenues.
  - Includes a recommended fee increase of \$ .50 per ERU (Equivalent Residential Unit, 5,000 square fee) - \$214,000 revenue annually

	<u>Residential</u>	Hotel (medium)	<u>Restaurant</u>
FY18	\$5.75 / ERU	\$5.75 / ERU	\$5.75 / ERU
FY19	\$6.25 / ERU	\$6.25 / ERU	\$6.25 / ERU
Increase / Month	\$0.50	\$2.99	\$3.14
Annual Increase	\$6.00	\$35.88	\$37.64
% Increase	8.7%	8.7%	8.7%

#### • Points to Consider:

A number of drainage and outfall projects are needed within the City. Funding these projects will require consideration of a referendum in the next few years to offset borrowing costs associated with those projects.

## WATER & SEWER RATE INCREASE

#### • Water & Sewer

- Rate increase of 3.9% for water and for sewer
- \$1.89/mo. for residential user of an average of 7,500 gal./mo.
- GSWS rate increase for 2018 is 2.3% for Water & 2.5% for Sewer
- Operating Expense growth estimated at 4%

Residential		Commercial (Restaurant)		Commercial (Hotel)		
7,500 gallons, 3/4" to 5/8"		40,000 gallons, 1.5" Line 2,000,000		2,000,000 gallons, 4'	0 gallons, 4" Line	
Annual Increase Monthly	\$ 22.73 \$ 1.89	Annual Increase Monthly	\$130.67 \$ 10.89	Annual Increase Monthly	\$6,454.27 \$537.86	
Percentage	3.9%	Percentage	3.9%	Percentage	3.9%	

## OPERATING BUDGET HIGHLIGHTS

8

#### **Major Sources of Expenditure Growth:**

Service Level Changes	\$ 1.3m
Fleet Replacements	1.0m
Overtime	.9m
1% Retirement Increase	.5m
Merit (0-5%)	.6m
4% Step Plan (Police)	.5m
2% Across the Board	<u>.6m</u>
	\$ 5.4m

67% OT – Police 21% OT – Fire



37% Fleet Replacement – Police 27% Fleet Replacement – Fire



### SERVICE LEVEL CHANGES INCLUDED IN THE FY19 BUDGET

#### **GENERAL FUND** Security for City Hall & City Services \$158.102 System Security Specialist 100,883 **Thunderbolt Park Operations** 58,068 **10 Police Officer (Grant)** 679,000 Supervisor for Beach Service 104,500 **Public Safety Traffic Intersection Preemption** 60,000 90% Sidewalk Grinding Crew 91,163 **General Fund Total** \$1,251,716 Community **Development** 6% SPORTS TOURISM Recreation 4% \$77,116 Sports Tourism Sales/Marketing Mngr. **MB CONVENTION CENTER**

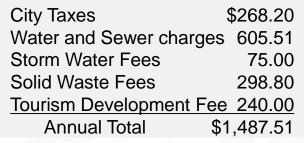
**MBPD Support Services** 

\$5,000

### BUYING POWER OF TYPICAL HOUSEHOLD

#### Household:

Based upon a house valued at \$250,000, two cars valued at \$28,000, and monthly household water consumption of 7,500 gallons, a typical Myrtle Beach household will pay the City's General Government a Total of \$1,487.51 this year. This includes:







298.80 e 240.00 51,487.51 If you are the typical City resident, your \$1,487.51 will buy any <u>One</u> of these things: Equates to \$123.96 / Month



Two bullet-proof vests or a gun and body camera for one Police Officer

One Level A Hazardous Material Suit for a Fire Fighter or 250 ft. of fire hose

About 4.5 days' salary and benefits for an entry-level Police Officer or Firefighter

79 linear feet of new paving, 17 street signs or 72.5 linear feet of sidewalk

96 children's books, 32 reference books or 3 IPAD Air (available for loan) for Chapin Library

100 cubic yards of mulch for landscaped medians and parks

Outfit 9 children for youth football with a helmet, shoulder pads, pants with pads, and a jersey











## Changes Since 1st Reading

- Governmental Operations Increased by \$500k as a net result of :
  - \$3.4m increase in transfers to Storm Water fund from tourism-related revenues
    - × To cover local renourishment match & to fund Storm Water Capital Improvement Plan.
  - \$2.9m decrease in operations due to reclassification of funding for various special revenue fund capital projects following the May 24 CIP review.
- Interfund Transfers Increased by \$3.5m as a result of the \$3.4 transfers mentioned above and a transfer from the Hospitality Fee fund to cover the Futrell Park (\$60k) and (\$5k) Traffic Control Cabinet Capital Projects.

# Changes Since 1<sup>st</sup> Reading Cont'd

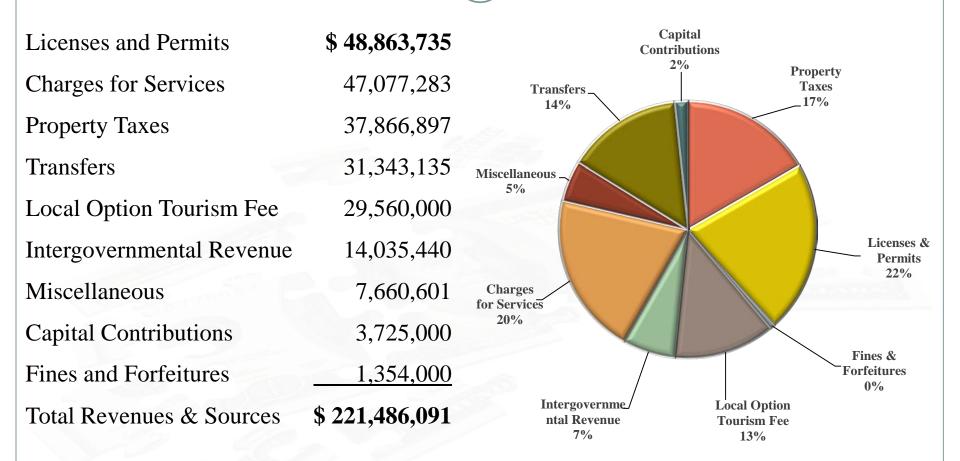
#### Governmental Capital Projects – Increased by \$7.2m

- \$188k for Myrtle Beach Convention Center Projects
- \$261k for Myrtle Beach Sports Center Projects
- \$2.5m for Storm Water Projects
- \$60k for Futrell Park
- \$5k for Traffic Control Cabinets
- \$4.2m for Santee Cooper Franchise funded projects

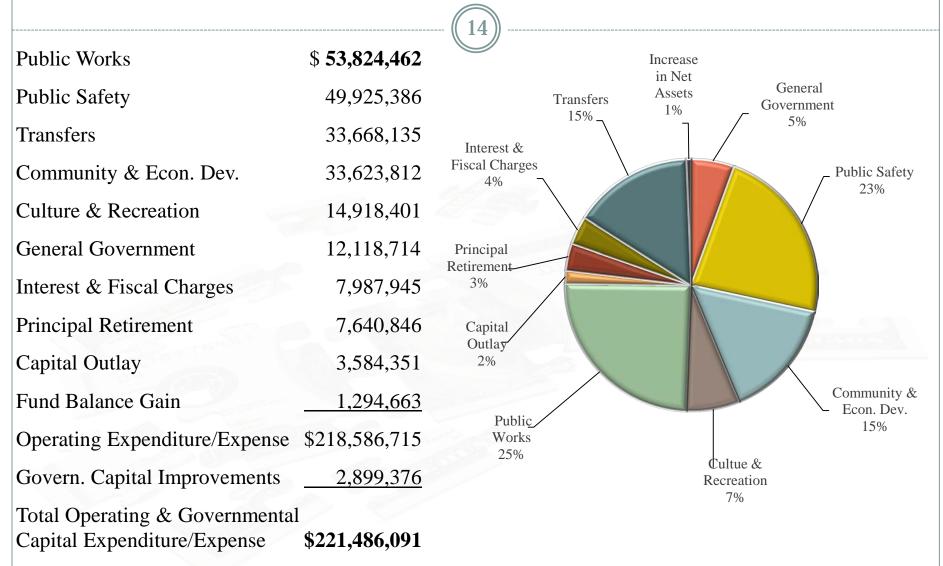
#### Enterprise Capital Projects – Decreased by \$2.5m

- \$2.7 m reduced in W&S plan by shifting pump station projects to FY20
- \$370k reduced in Baseball Stadium plan by spreading a project over 2 years (FY19 and FY20)
- \$160k added in the Whispering Pines Golf Course plan to renovate the cart path

# FY19 OPERATING REVENUES & OTHER FINANCING USES



# FY19 OPERATING EXPENDITURES & OTHER FINANCING USES



# POSITION ALLOCATIONS

## 15

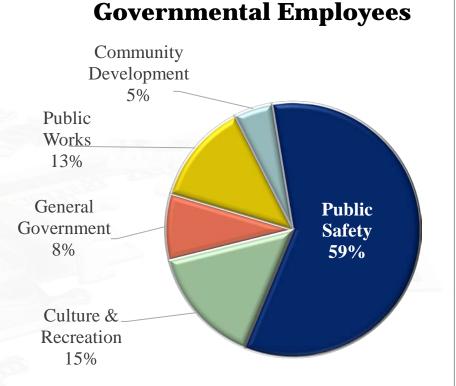
#### **Governmental Employees:**

Public Safety504Culture & Recreation129Public Works111General Government73Community Development42Total859

#### **Enterprise Employees:**

Solid Waste34Community Development53Total87

#### **Total Full Time Positions: 946**



**Public Safety Employees = 53% of total FTP's** 

## **FY19 Capital Improvement Plan**

16



#### **Project Summary – FY19 Appropriations**

Public Facility Infrastructure	\$ 1,281,600	Storm Water Infrastructure, \$2.5m,	Infrastructure, \$1.3m, 10%
Culture & Leisure Facilities	1,433,400	19%	Culture & Leisure
Transportation Infrastructure	1,365,000		Facilities, 1.4 , 11%
Community & Economic. Dev.	4,895,376	Water & Sewer Infrastructure, \$1.5m,	
Water & Sewer Infrastructure	1,540,700	11%	Transportation Infrastructure,
Storm Water Infrastructure	<u>2,451,000</u>		\$1.4m, 11%
Total	\$ 12,967,076		
		Community & Econ. Development, \$4.9m, 38%	



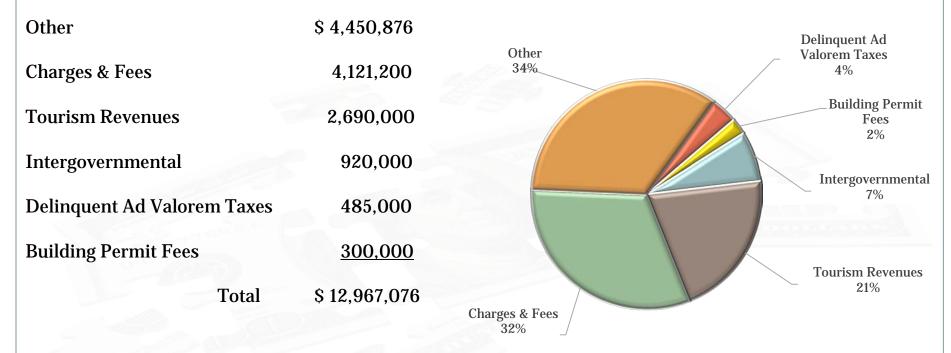




**Public Facility** 

## **FY19** Capital Improvement Plan

#### <u>Project Funding Summary – FY19</u>



## 5-Year Capital Improvement Plan – Major Projects FY19 - 23

### Major projects included in this CIP Plan:

\$ 1.4M

\$ 1.3M

18

- Santee Cooper Franchise Capital Funded:
  - **x** DRC Reimbursement, Downtown Property \$ 3.2M
  - × Purchase of Downtown Theater Property \$.5M

### • Grant Funded

► Re-Alignment of Hwy 501 \$14.5M

### Hospitality Fee & Debt Funded

- MB Convention Center Pre-function HVAC \$ .8M
- × MB Convention Center Escalator \$ .7M
- × Baseball Stadium Lighting \$.8M
- Baseball Stadium Main Roof System
- Parks Division Maintenance Facility
- Storm Water & Hospitality Fee Funded:
  - **\*** Watershed Based Storm Water Master Plan \$1.0M

## 5-Year Capital Improvement Plan– Changes Since CIP Workshop

19

- General Pay-As-You-Go Added \$60k for Futrell Park Gazebo replacement in FY19. Hospitality Fee funds will be used to finance the project.
- MB Sports Center Adjusted the 5-Year Capital Plan:
  - Eliminated a number of smaller projects from FY19 of the plan and consolidated the available funding into an appropriation for "Capital & Infrastructure".
  - Removed projects previously included in the plan for FY20 and FY21.
- Storm Water Plan Update We continue to receive positive communication that our Beach Renourishment project will be fully reimbursed, which will free up funding for the projects presented in the Storm Water Capital Plan.